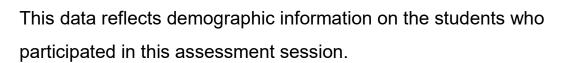

Community Services of Northeast Texas, Inc. Head Start CIRCLE Assessment – Wave 1 2022-2023





#### **Students Age**

Three Year Old :	48%	Four Year Old:	52%	
------------------	-----	----------------	-----	--

#### Race

White:		Black/African American:		Hispanic:	
319	6	53	8%	89	6
	Mu	Itiracial:	Not Sp	ecified:	
		8%	0	%	

#### Language\*

English:	Spanish	Unknown:
95%	5%	0%

#### Disabilities

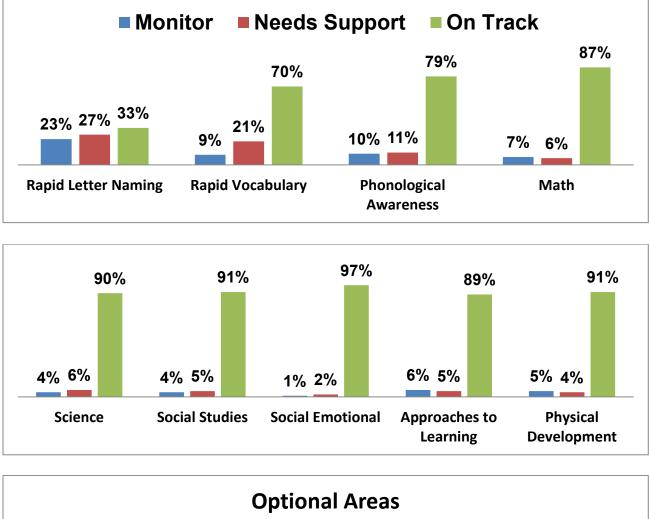
Yes:	6%	No:	94%

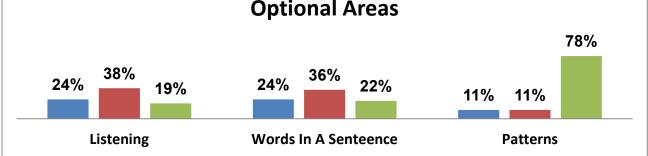


## **CSNT Head Start**

## **CIRCLE Assessment 2022-2023**

Wave 1 Program Report





\*Out of Range: The child is not within the specified age range or there is no established threshold at this time.

Percentage for the Out of Range areas is Rapid Letter naming 17%, Listening 19% and Words in a Sentence 18%.

### **CSNT Head Start – CIRCLE Assessment**

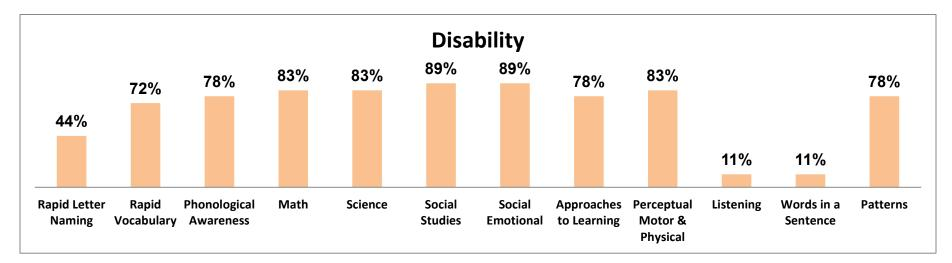
### Wave 1 Age Comparison Data 2022-2023


	3 Year Olds	4 Year Olds
Rapid Letter Naming	15%	49%
Rapid Vocabulary	81%	60%
Phonological Awareness	79%	79%
Math	85%	88%
Science	91%	89%
Social Studies	92%	90%
Social Emotional	97%	95%
Approaches to Learning	86%	90%
Physical Development	89%	92%
Listening & Words in a Sentence (Optional PA)	89%	91%
Patterns (Optional Math)	77%	80%
<b>Total Students Tested</b>	214	235

Percentage based on "On Target"

### **CSNT Head Start – CIRCLE Assessment**








### **CSNT Head Start – CIRCLE Assessment**

### Wave 1 Race Comparison Data 2022-2023

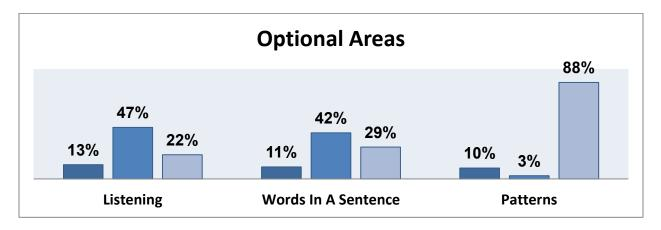
	White	Black / African American	Hispanic	Multiracial
Rapid Letter Naming	28%	26%	44%	36%
Rapid Vocabulary	89%	88%	67%	86%
Phonological Awareness	87%	85%	89%	71%
Math	89%	89%	89%	86%
Science	91%	94%	100%	100%
Social Studies	91%	94%	100%	100%
Social Emotional	96%	97%	100%	100%
Approaches to Learning	89%	88%	67%	93%
Physical Development	87%	88%	89%	93%
Listening	91%	95%	44%	21%
Words in a Sentence	92%	93%	11%	29%
Patterns	91%	85%	100%	93%
Total Students Tested	141	238	34	36

Percentage based on "On Target"

Listening, Words in a Sentence and Patterns are Optional areas.

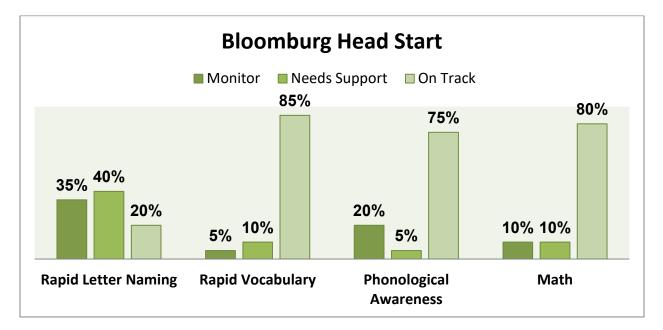


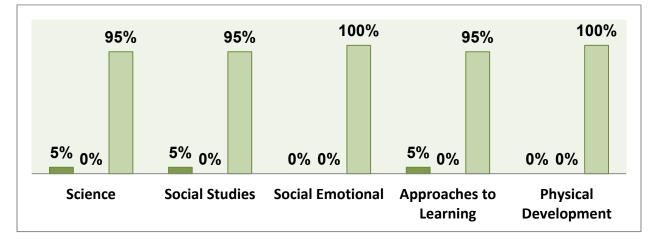


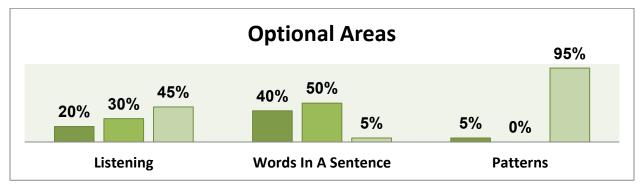


\*Out of Range: The child is not within the specified age range or there is no established threshold at this time.

Rapid Letter Naming 17%, Listening 18% & Words in Sentence 18% is Out of Range.

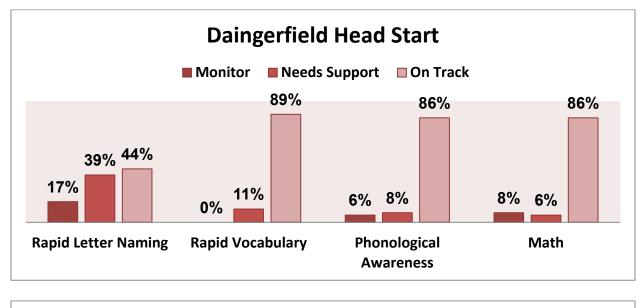


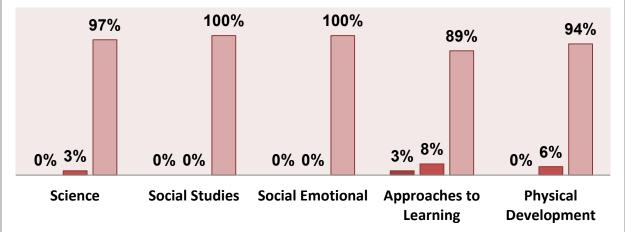


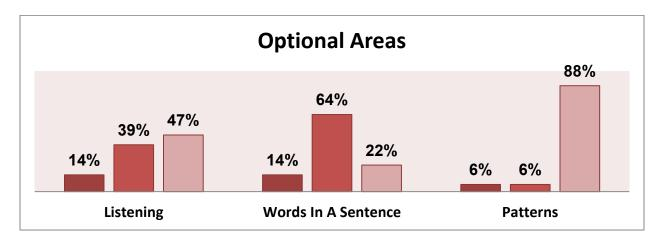


\*Out of Range: The child is not within the specified age range or there is no established threshold at this time.

Rapid Letter Naming, Listening & Words in Sentence 5% is Out of Range.

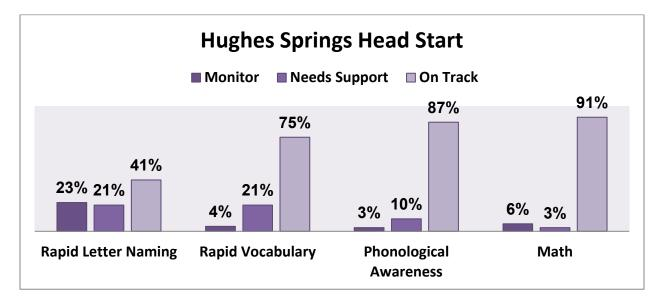


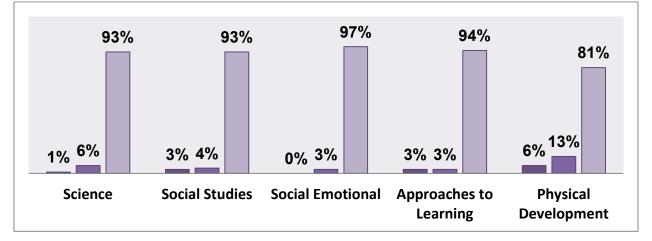


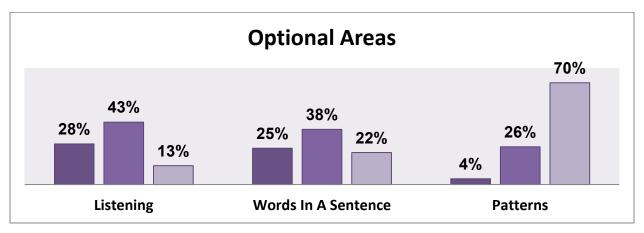


\*Out of Range: The child is not within the specified age range or there is no established threshold at this time.

Daingerfield has no Out of Range

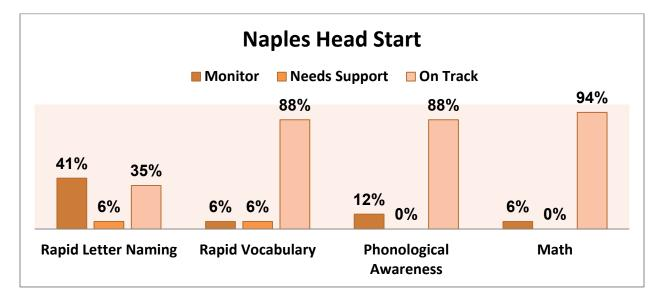


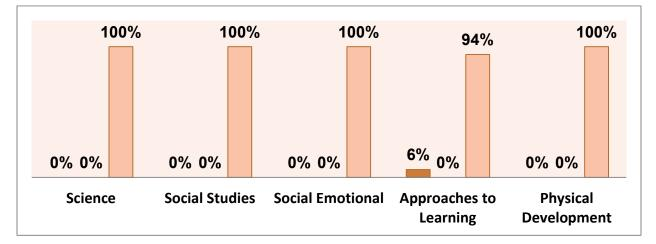


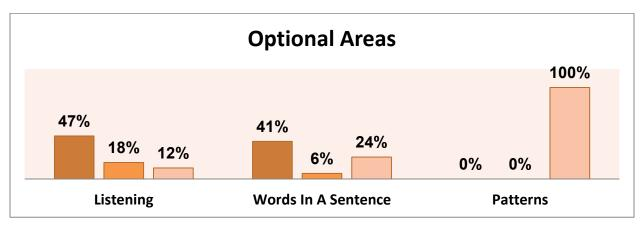


\*Out of Range: The child is not within the specified age range or there is no established threshold at this time.

Rapid Letter Naming 14%, Listening 16% & Words in Sentence 15% is Out of Range.

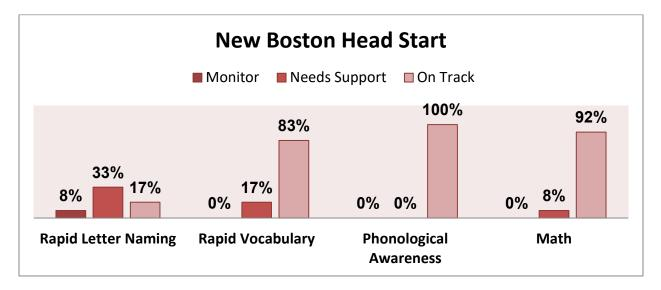


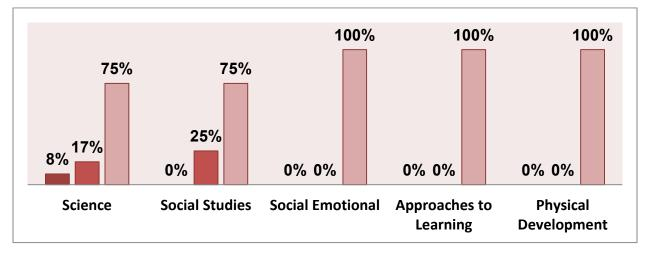


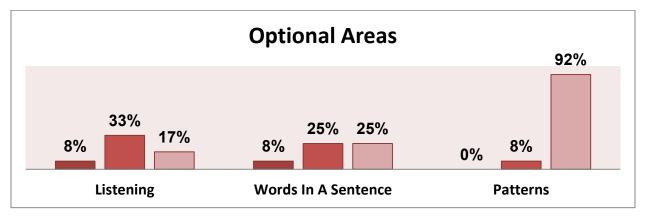


\*Out of Range: The child is not within the specified age range or there is no established threshold at this time.

Rapid Letter Naming 18%, Listening 23% & Words in Sentence 29% is Out of Range.




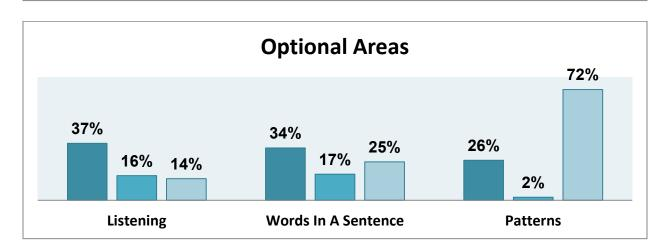




\*Out of Range: The child is not within the specified age range or there is no established threshold at this time.

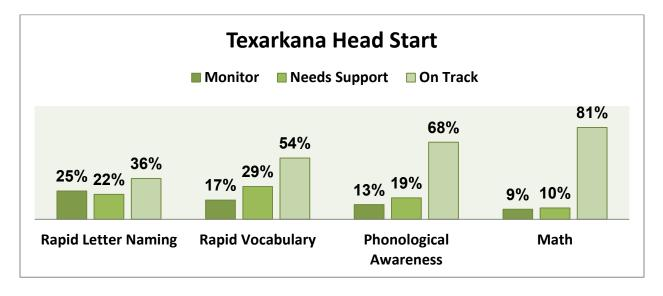
Rapid Letter Naming, Listening & Words in Sentence 42% is Out of Range.

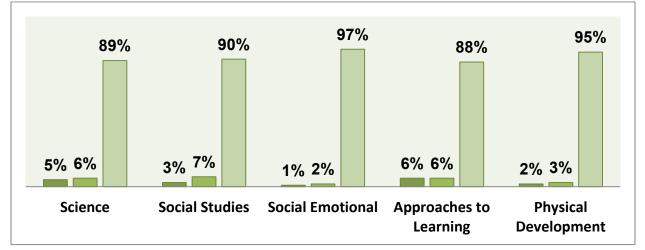


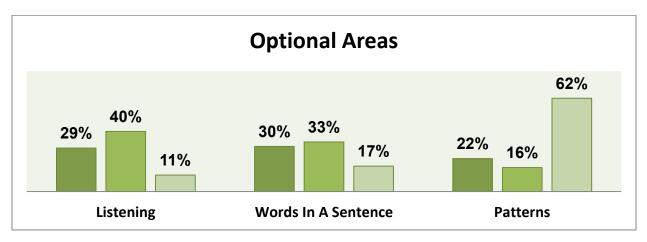


\*Out of Range: The child is not within the specified age range or there is no established threshold at this time.

Rapid Letter Naming 33%, Listening 33% & Words in Sentence 24% is Out of Range.







\*Out of Range: The child is not within the specified age range or there is no established threshold at this time.

Rapid Letter Naming 17%, Listening 21% & Words in Sentence 20% is Out of Range.

Community Services of Northeast Texas, Inc.

Early Head Start CIRCLE Assessment 2022-2023 Wave 1

This data reflects demographic information on the students who participated in this assessment session.

Total Students Participating:	4 – Infants
	12-18 Months

#### Gender

Male: 50%	Female:	50%
-----------	---------	-----

#### Race

0% 75%	0%	
Multiracial: 25%	Not Specified: 0%	

#### Language

English:	Spanish	Unknown:
100%	0%	0%

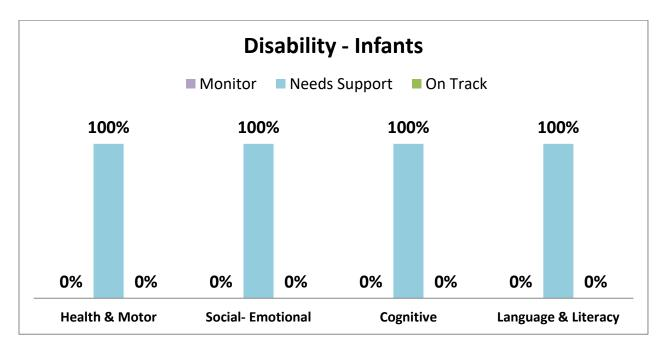
#### Disabilities

Yes:	25%	No:	75%	



# CSNT Early Head Start – CIRCLE Assessment 2022-2023

Wave 1

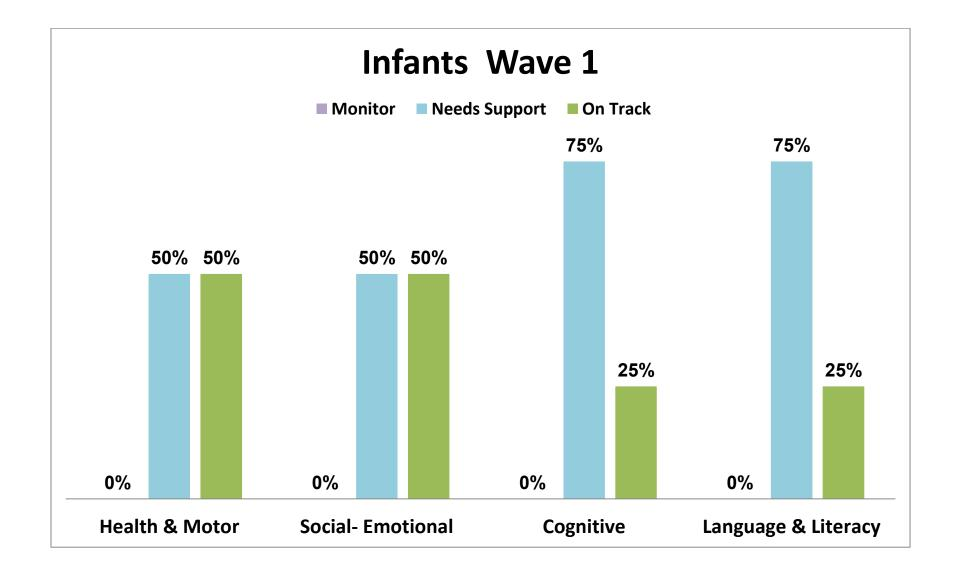


#### No Dual Language Learners for Infants

Race	White	Black / African American	Hispanic	Multiracial
Health & Motor	0%	33%	0%	100%
Social - Emotional	0%	33%	0%	100%
Cognitive	0%	33%	0%	0%
Language & Literacy	0%	33%	0%	0%
Total Students Tested	0	3	0	1

Percentage based on "On Target"

### CSNT Early Head Start 2022-2023 – CIRCLE Assessment



Community Services of Northeast Texas, Inc.

Early Head Start CIRCLE Assessment 2022-2023 Wave 1

This data reflects demographic information on the students who participated in this assessment session.

Total Students Participating:	2 – Toddlers
	18-24 Months

#### Gender

Male: 50%	Female:	50%
-----------	---------	-----

#### Race

	White: 0% Mu		Black/African American: 50%		Hispanic: 50%	
			Itiracial:	Not Sp	ecified:	
			0%	C	9%	

#### Language

English:	Spanish	Unknown:
100%	0%	0%

#### Disabilities

Yes:	0%	No:	100%	



## CSNT Early Head Start – CIRCLE Assessment 2022-2023 Wave 1

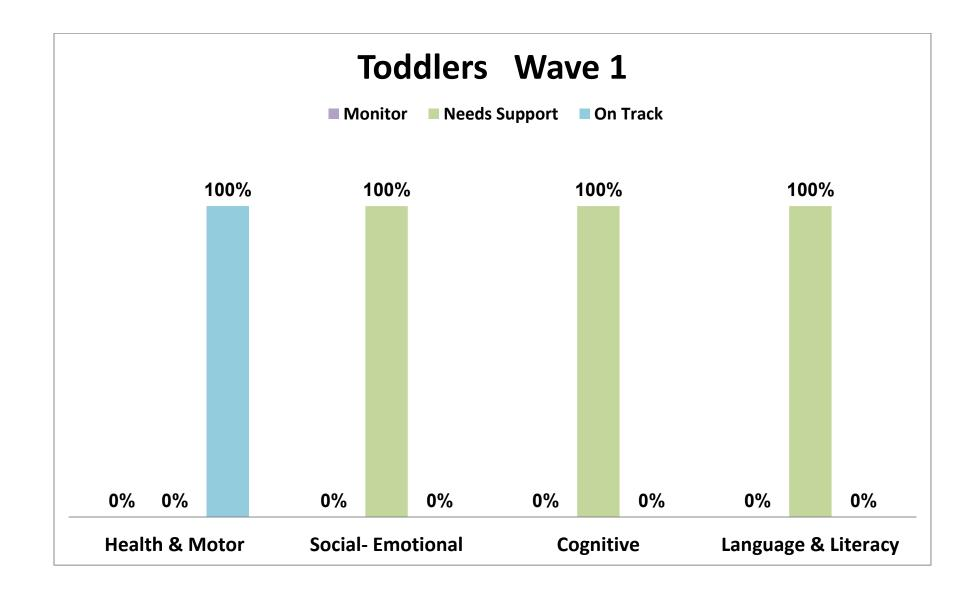
#### No Disability Data for Toddlers

No Dual Language Learners Data for Toddlers

Race	White	Black / African American	Hispanic	Multiracial
Health & Motor	0%	100%	100%	0%
Social - Emotional	0%	0%	0%	0%
Cognitive	0%	0%	0%	0%
Language & Literacy	0%	0%	0%	0%
Total Students Tested	0	1	1	0

Percentage based on "On Target"

### CSNT Early Head Start 2022-2023 – CIRCLE Assessment



Community Services of Northeast Texas, Inc.

Early Head Start CIRCLE Assessment 2022-2023 Wave 1

This data reflects demographic information on the students who participated in this assessment session.

Total Students Participating:	9 – Pre-School Entry
	2-3 Years

#### Gender

Male:	78%	Female:	22%
-------	-----	---------	-----

#### Race

White:	Black/Africa	n American:	Hispa	anic:
22%	45	45%		%
r	Aultiracial: 22%	•	ecified: %	

#### Language

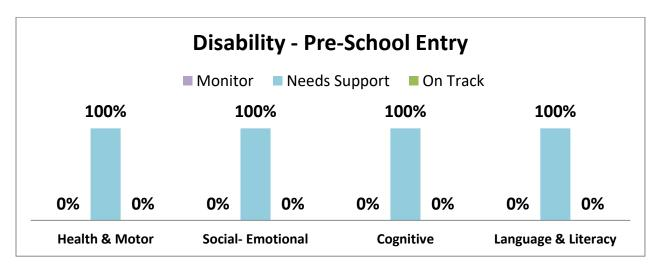
English:	Spanish	Unknown:
89%	11%	0%


#### Disabilities

Yes:	11%	No:	89%	



### CSNT Early Head Start – CIRCLE Assessment 2022-2023 Wave 1





Race	White	Black / African American	Hispanic	Multiracial
Health & Motor	50%	25%	0%	100%
Social - Emotional	50%	25%	0%	100%
Cognitive	50%	25%	0%	100%
Language & Literacy	50%	25%	0%	100%
Total Students Tested	2	4	1	2

Percentage based on "On Target" for Race

### CSNT Early Head Start 2022-2023 – CIRCLE Assessment

