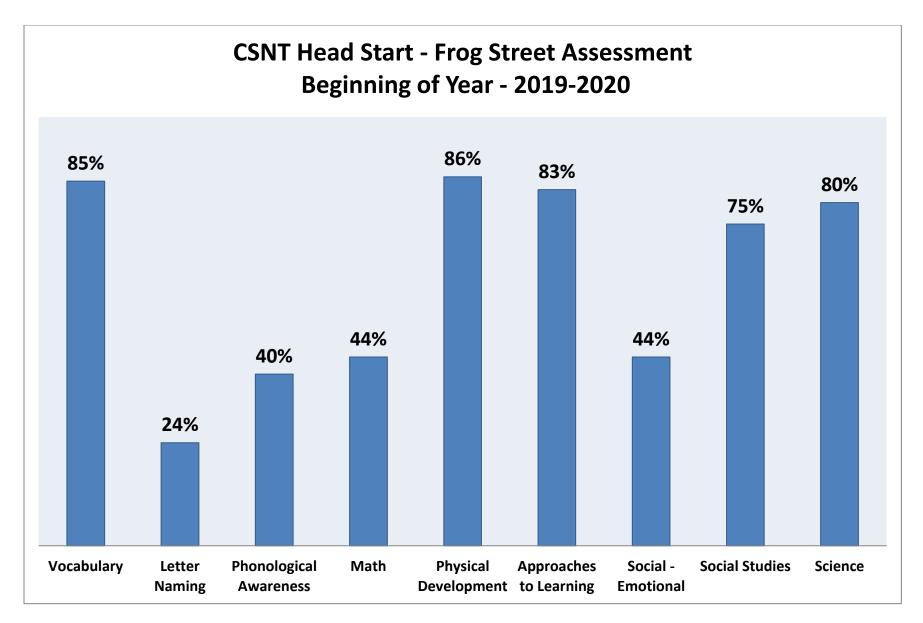
Community Services of Northeast Texas, Inc. Head Start Frog Street Assessment – BOY 2019-2020



This data reflects demographic information on the students who participated in this assessment session.

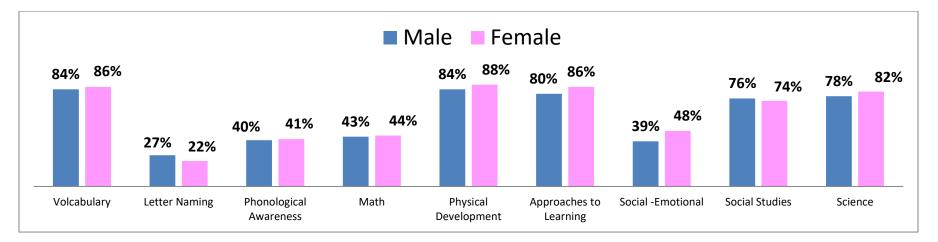
Total Students Participating:	145	
-------------------------------	-----	--

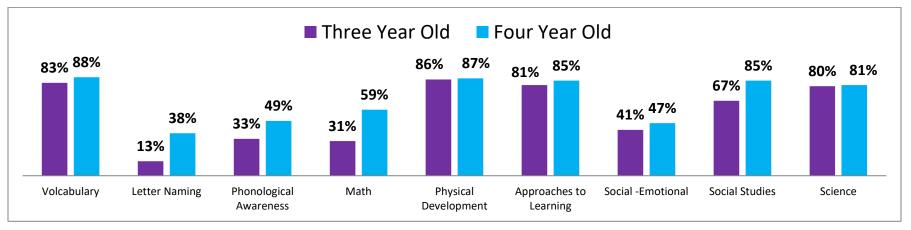
	Stu	dents Age			
Three Year Old :	54%	Four Year	Old: 46	%	
	(Gender			
Male:	46%	Female:		54%	
		Race			
White:	Black/Afric	Black/African American:		Two or more:	
4%	8	88%	2'	%	
	Other:	er: Not Specified:			
	6%	0	%		
	La	nguage*		J	
English:	Sp	Spanish Unknown:		nown:	
97%		3% 0%		%	
L	Dis	sabilities			
	Yes: 1%	No: 9	9%		



CSNT Head Start Frog Street Assessment

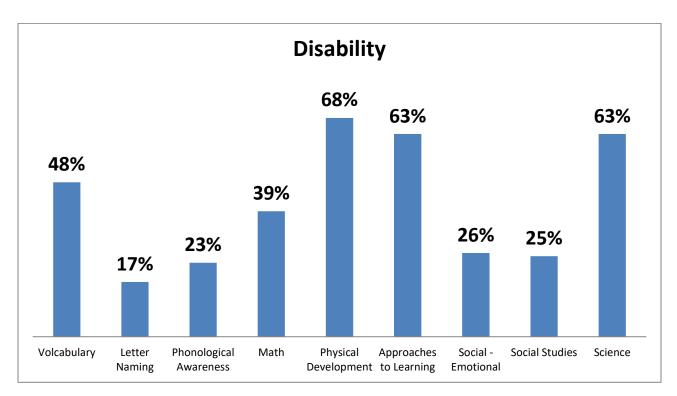
Comparison Data – Beginning of Year 2019-2020

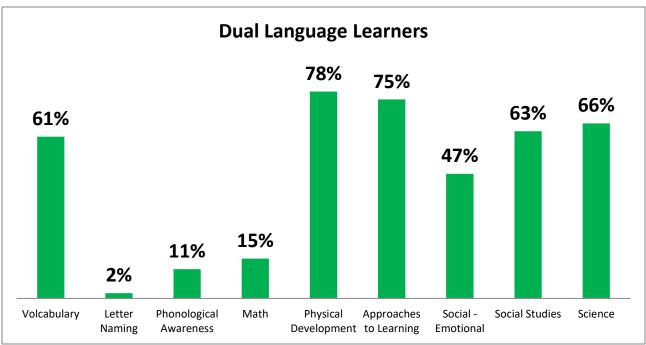




CSNT Head Start Frog Street Assessment

Beginning of Year 2019-2020





CSNT Head Start – Frog Street Assessment

Beginning of Year - Race Comparison Data 2019-2020

Race	White	African American	Two or More	Other
Vocabulary	89%	86%	79%	76%
Letter Naming	34%	25%	28%	3%
Phonological Awareness	29%	41%	55%	28%
Math	47%	44%	51%	30%
Physical Development	83%	86%	70%	91%
Approaches to Learning	88%	82%	83%	92%
Social -Emotional	38%	44%	29%	50%
Social Studies	70%	76%	67%	67%
Science	81%	80%	79%	86%
Total Students Tested	6	127	3	9