Community Services of Northeast Texas, Inc. Head Start CIRCLE Assessment – Wave 1 2021-2022



This data reflects demographic information on the students who participated in this assessment session.

Total Students Participating:			418	
		Students Age	9	
Three Year Old :	41%	Four Year Old: 59%		
		Gender		
Male: 43%		Female:	57	
		Race		
White:	White: Black/Afric		Two or more:	
27%	!	56%	9%	
	Other: Not		ecified:	
8%		09		
L		Language*		
English:	English: Spa		nish Unknown:	
94%		6%	0%	
		Disabilities		

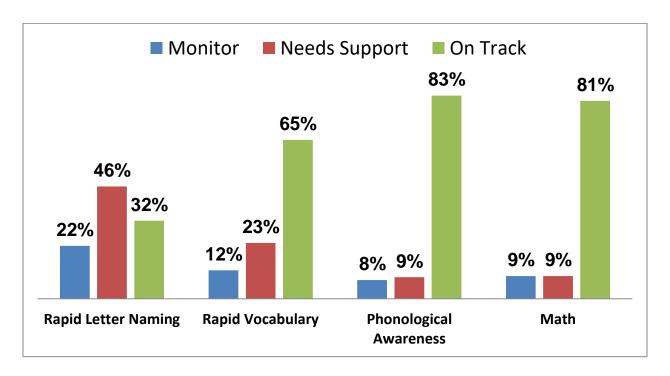
No:

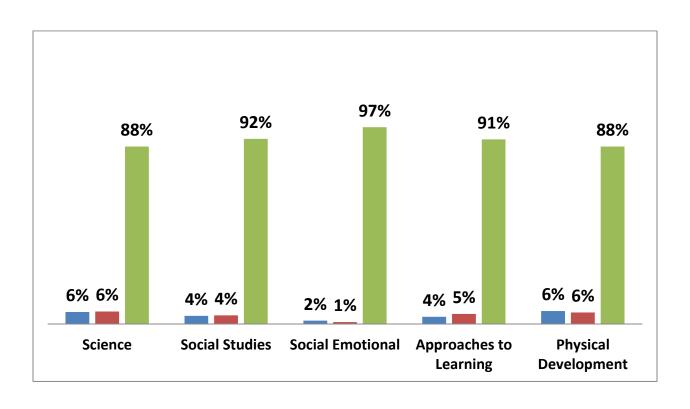
96%

Yes:

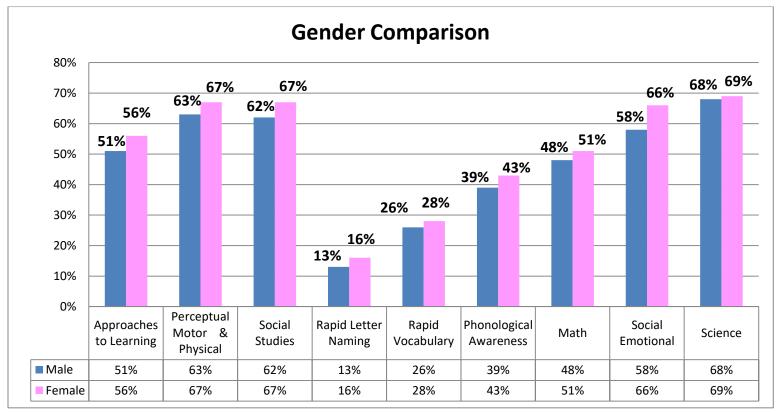
4%

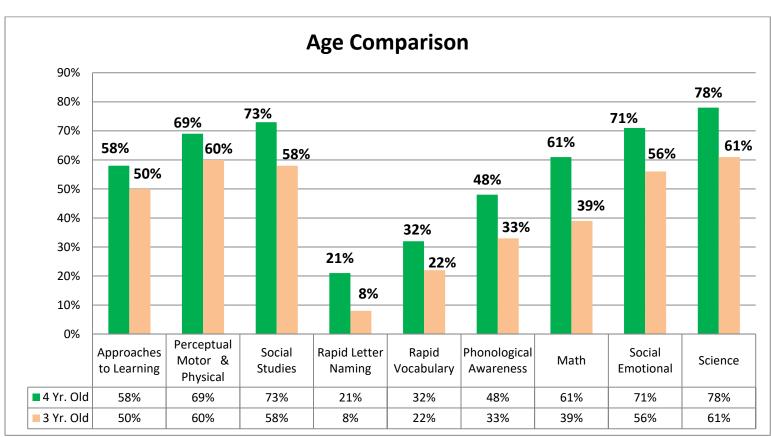
CSNT Head Start CIRCLE Assessment 2021-2022 Wave 1 Program Report





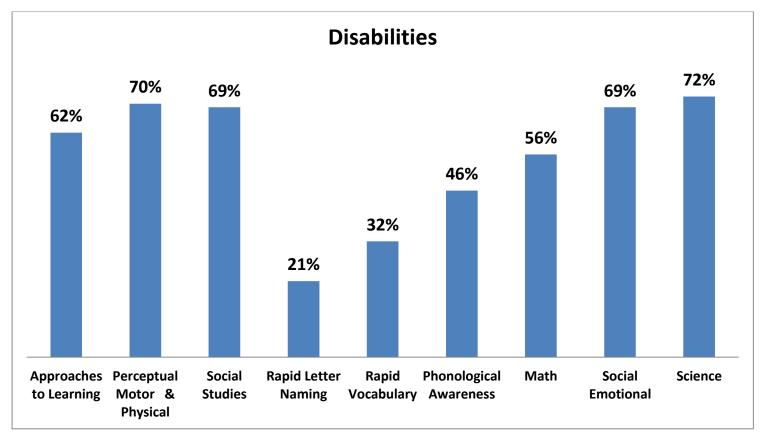
CSNT Head Start – CIRCLE AssessmentWave 1 Comparison Data 2021-2022

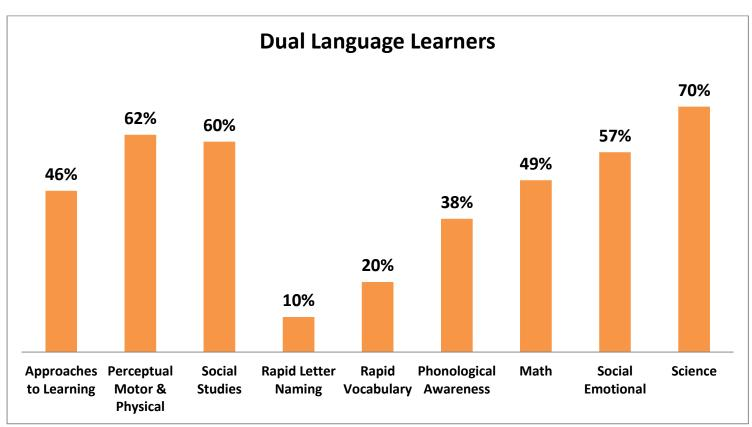




CSNT Head Start – CIRCLE Assessment

Wave 1 2021-2022





CSNT Head Start - CIRCLE Assessment Wave 1 Race Comparison Data 2021-2022

	White	Black / African American	Other	2 or More Races
Approaches to Learning	57%	47%	50%	57%
Perceptual Motor/Physical	65%	63%	74%	63%
Social Studies	70%	60%	62%	63%
Rapid Letter Naming	13%	13%	12%	13%
Rapid Vocabulary	29%	26%	25%	25%
Phonological Awareness	42%	40%	40%	39%
Math	54%	44%	51%	51%
Social Emotional	67%	57%	64%	63%
Science	73%	63%	69%	66%
Total Students Tested	114	233	35	36

Percentage represents total number of correct responses for each domain.