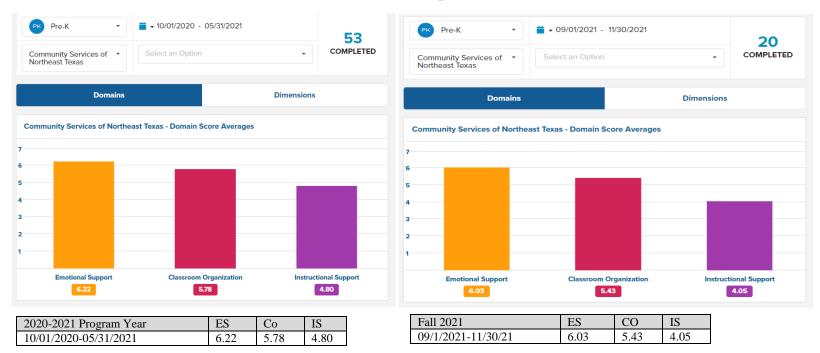
2020-2021 CSNT CLASS Scores Compared to Fall 2021 (Pre-K)



Quality Thresholds	Competitive Thresholds
Emotional Support-6	Emotional Support-5
Class Organization-6	Class Organization-5
Instructional Support-3	Instructional Support-2.3

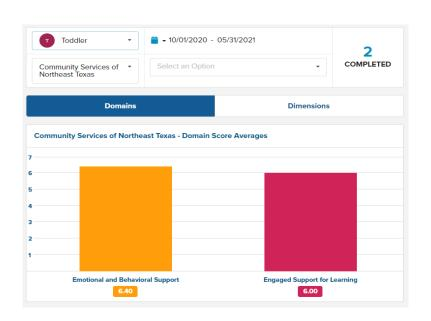
Emotional Support Quality Thresholds Classroom Organization Quality Thresholds Instructional Support Quality Thresholds

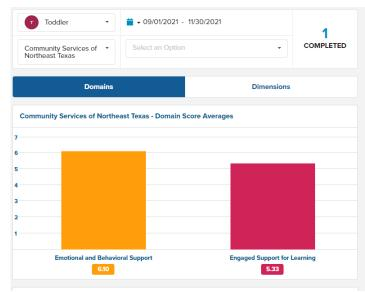
Fall 2020-6.22 Fall 2021-6.03

Fall 2020-5.78 Fall 2021-5.43 Fall 2020-4.80 Fall 2021-4.05

4 Teacher Assistants were conducting the classrooms during the 2021 Fall Observations.

2020-2021 CSNT CLASS Scores Compared to Fall 2021 (Toddler)



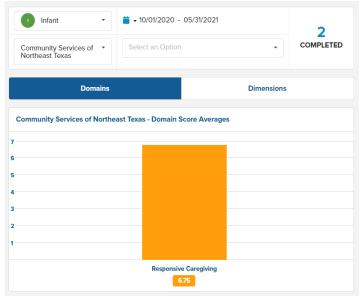


		Engaged
	Emotional and	Support for
2020-21 Program Year	Behavioral Support	Learning
10/01/2020-5/31/2021	6.40	6.00

		Engaged Support
	Emotional and	for Learning
2021 Fall	Behavioral Support	
09/01/2021-11/20/2021	6.30	5.78

1 Teacher was not observed during Fall 2021.

2020-2021 CSNT CLASS Scores Compared to Fall 2021 (Infant)



□ Infant ▼	⇒ 09/01/2021 - 11/30/3	2021	2 COMPLETED
Community Services of Northeast Texas	Select an Option	•	COMPLETEL
Domains		Dimensions	
Community Services of North	neast Texas - Domain Score A	verages	
	Responsive Careg	iving	

2020-21 Program Year	Responsive Caregiving
10/01/2020-5/31/2021	6.75

2021 Fall	Responsive Caregiving
09/01/2021-11/20/2021	6.19

Program Year 2020-2021-6.75 Fall 2021-6.19

1 Teacher was new conducting the Infants classroom during the 2021 Fall Observations.