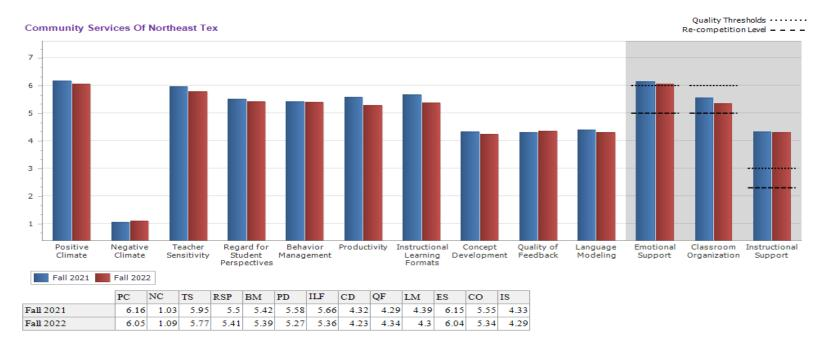
## CSNT CLASS Program Scores-Head Start Fall 2021 Vs. Fall 2022

#### **Pre-K-CLASS Averages**

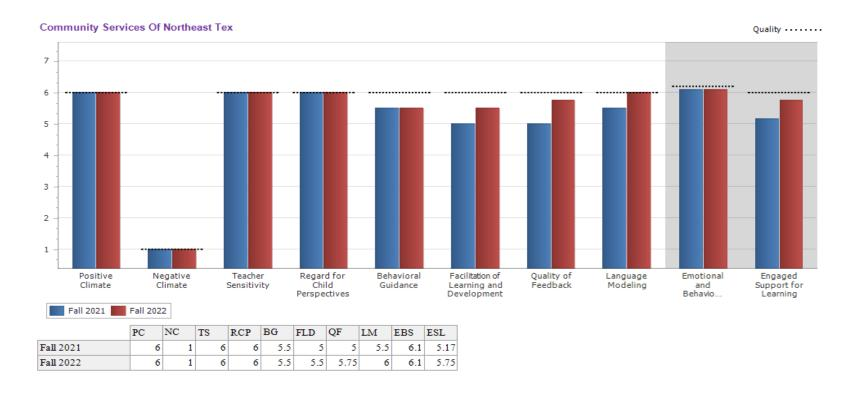


<b>Competitive Thresholds</b>	Quality Thresholds	CSNT CLASS Scores Fall 2021	CSNT CLASS Scores Fall 2022
<b>Emotional Support-5</b>	Emotional Support-6	Emotional Support-6.15	Emotional Support 6.04
Classroom Organization-5	Classroom Organization-6	Classroom Organization-5.55	Classroom Organization 5.34
Instructional Support-2.3	Instructional Support-3	Instructional Support-4.33	Instructional Support 4.29

<sup>\*</sup>Fall 2021-Out of the 22 classrooms, we had 1 Teacher Assistants taking on the duties of Lead Teacher and 1 classroom was not observed because of Teacher's Absence due to health reasons.

<sup>\*</sup>Fall 2022-Out of 22 classroom, we have 4 new teachers and 1 teacher's assistant conducting the duties as a teacher.

# CSNT CLASS Program Scores Fall 2021 Vs. Fall 2022 Early Head Start Averages-Toddlers

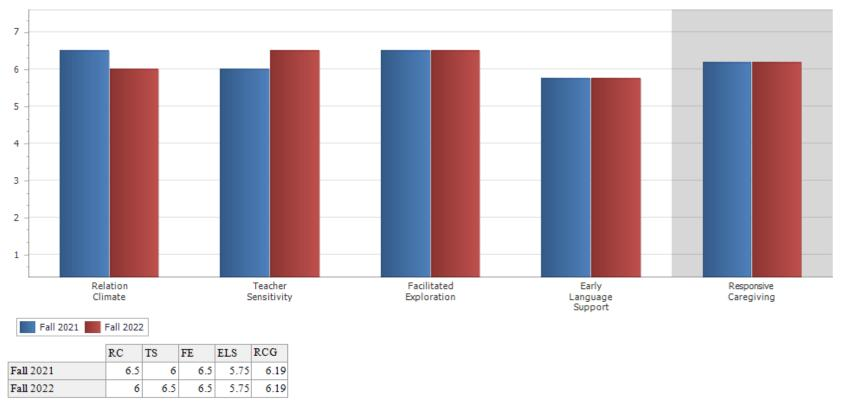


Quality Thresholds	CSNT CLASS Scores Fall 2021	CSNT CLASS Scores Fall
		2022
<b>Emotional and Behavioral</b>	<b>Emotional and Behavioral</b>	<b>Emotional and Behavioral</b>
Support 6.00	Support 6.10	Support 6.10
<b>Engaged Support for Learning</b>	<b>Engaged Support for</b>	Engaged Support for
6.00	Learning 5.17	Learning 5.75

### **CSNT CLASS Program Scores Fall 2021 Vs. Spring 2022**

### **Early Head Start Averages-Infants**

#### **Community Services Of Northeast Tex**



Quality Thresholds	CSNT CLASS Scores Fall 2021	CSNT CLASS Scores Fall 2022
Early Language Support 6.00	Early Language Support 5.75	Early Language Support 5.75
Responsive Caregiving 6.00	Responsive Caregiving 6.19	Responsive Caregiving 6.19

<sup>\*</sup>Fall 2022-We had a new teacher in the classroom.