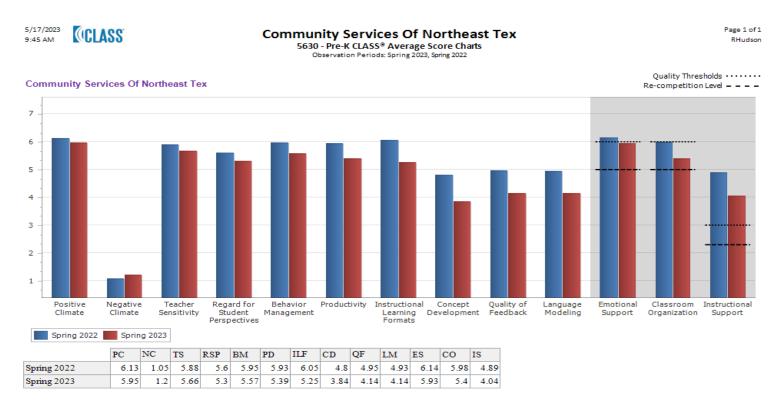
CSNT CLASS Program Scores-Head Start Spring 2022 Vs. Spring 2023

Pre-K-CLASS Averages

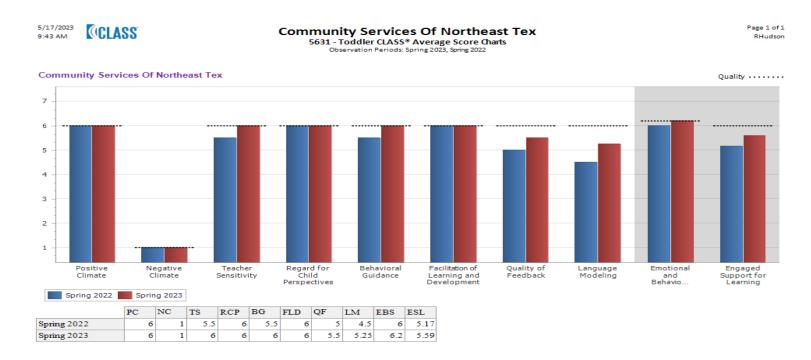


Competitive Thresholds	Quality Thresholds	CSNT CLASS Scores Spring 2022	CSNT CLASS Scores Spring 2023
Emotional Support-5	Emotional Support-6	Emotional Support-6.14	Emotional Support 5.93
Classroom Organization-5	Classroom Organization-6	Classroom Organization-5.98	Classroom Organization 5.40
Instructional Support-2.3	Instructional Support-3	Instructional Support-4.89	Instructional Support 4.04

^{*}Spring 2022-Out of the 22 classrooms, we had 4 Teacher Assistants taking on the duties of Lead Teacher.

^{*}Spring 2023-Out of 22 classroom, we had 5 new Teachers that were observed.

CSNT CLASS Program Scores Spring 2022 Vs. Spring 2023 Early Head Start Averages-Toddlers

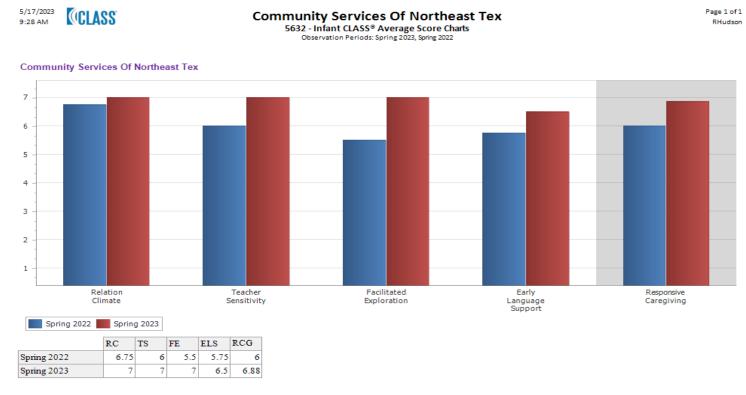


Quality Thresholds	CSNT CLASS Scores	CSNT CLASS Scores
	Spring 2022	Spring 2023
Emotional and Behavioral	Emotional and Behavioral	Emotional and
Support 6.00	Support 6.00	Behavioral Support 6.20
Engaged Support for	Engaged Support for	Engaged Support for
Learning 6.00	Learning 5.17	Learning 5.59

^{*}Spring 2022-We had a new teacher in the classroom.

^{*}Spring 2023-We had 1 new teacher in the classroom.

CSNT CLASS Program Scores Fall 2021 Vs. Spring 2022 Early Head Start Averages-Infants



Quality Thresholds	CSNT CLASS Scores Spring 2022	CSNT CLASS Scores Spring 2023
Responsive Caregiving 6.00	Responsive Caregiving 6.00	Responsive Caregiving 6.88

^{*}Spring 2022-We had a new teacher in the classroom.

^{*}Spring 2023-We had a new teacher in the classroom.