Community Services of Northeast Texas, Inc. Head Start CIRCLE Assessment – Wave 2 2023-2024



This data reflects demographic information on the students who participated in this assessment session.

Total Students Participating:	451

### **Students Age**

Three Year Old :	50%	Four Year Old:	50%	
------------------	-----	----------------	-----	--

### Race

White:	Black/African A	merican:	Hispa	anic:
29%	56%		6%	6
Mu	tiracial:	Not Spe	ecified:	
	9%	0%	%	

### Language\*

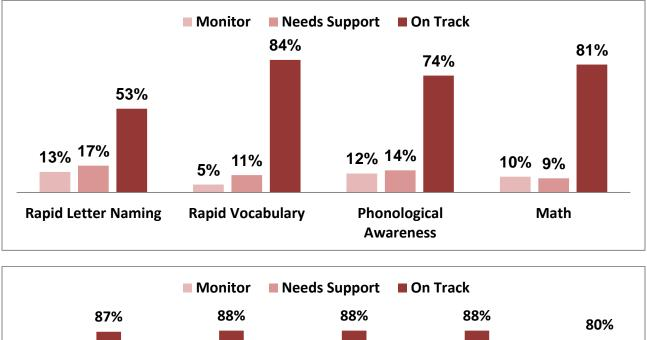
English:	Spanish	Unknown:
94%	6%	0%

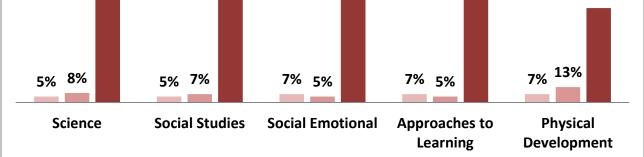
Yes: 6%	No: 9	4%
---------	-------	----

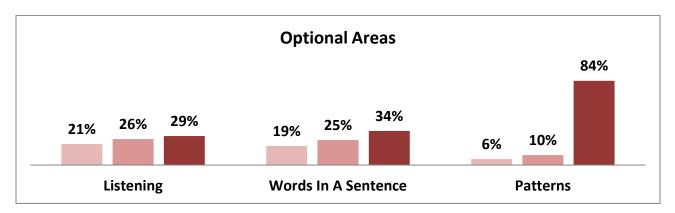
# **CSNT Head Start**

# **CIRCLE Assessment 2023-2024**

# Wave 2 Program Report







\*Out of Range: The child is not within the specified age range or there is no established threshold at this time.

Percentage for the Out-of-Range areas is Rapid Letter naming 17%, Listening 24%, and Words in a Sentence 22%.

## **On-Track Comparison Data 2023-2024**

	Wave 1	Wave 2
Rapid Letter Naming	32%	53%
Rapid Vocabulary	68%	84%
Phonological Awareness	75%	74%
Math	82%	81%
Science	84%	87%
Social Studies	84%	88%
Social Emotional	93%	88%
Approaches to Learning	86%	88%
Physical Development	88%	80%
Listening	16%	29%
Words In A Sentence	18%	34%
Patterns	85%	84%
Total Students Tested	456	451

Listening, Words in a Sentence and Patterns are Optional areas

## Wave 2 Age Comparison Data 2023-2024

	3 Year Olds	4 Year Olds
Rapid Letter Naming	41%	65%
Rapid Vocabulary	89%	77%
Phonological Awareness	77%	72%
Math	80%	82%
Science	89%	84%
Social Studies	90%	86%
Social Emotional	86%	89%
Approaches to Learning	86%	90%
Physical Development	87%	72%
Listening & Words in a Sentence (Optional PA)	31%	94%
Patterns (Optional Math)	89%	79%
<b>Total Students Tested</b>	225	226

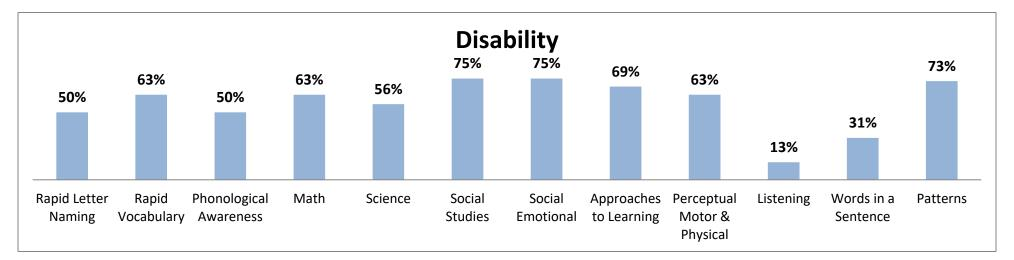
Percentage based on "On Target"

## Wave 2 Race Comparison Data 2023-2024


	White	Black / African American	Hispanic	Multiracial
Rapid Letter Naming	40%	68%	17%	38%
Rapid Vocabulary	87%	85%	50%	82%
Phonological Awareness	69%	76%	54%	67%
Math	72%	90%	63%	79%
Science	85%	88%	83%	90%
Social Studies	88%	90%	79%	90%
Social Emotional	90%	92%	83%	97%
Approaches to Learning	89%	91%	75%	95%
Physical Development	80%	85%	71%	85%
Listening	36%	35%	8%	10%
Words in a Sentence	48%	53%	17%	46%
Patterns	79%	88%	70%	85%
Total Students Tested	132	250	28	41

Percentage based on "On Target"

Listening, Words in a Sentence and Patterns are Optional areas.







Percentage based on "On Target"

Community Services of Northeast Texas, Inc. Early Head Start CIRCLE Assessment 2023-2024 Wave 2

This data reflects demographic information on the students who participated in this assessment session.

Total Students Participating:	8 – Pre-School Entry
	2-3 Years

### Gender

Male:	50%	Female:	50%
-------	-----	---------	-----

#### Race

White:	Black/Africa	n American:	Hispa	anic:
24%	50	%	13	%
Mu	ltiracial: 13%	•	ecified: %	

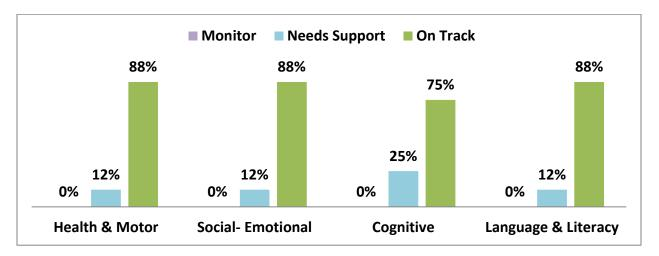
### Language

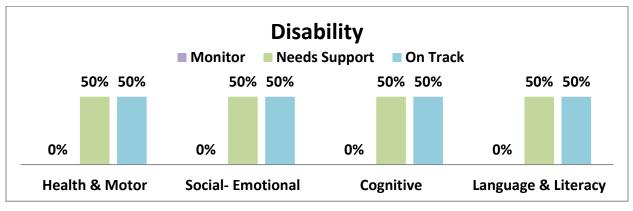
English:	Spanish	Unknown:
100%	0%	0%

Yes:	25%	No:	75%	
------	-----	-----	-----	--



# CSNT Early Head Start – CIRCLE Assessment 2023-2024 Wave 2 – Pre School Entry





### No Dual Language Learners for Pre-School Entry

Race	White	Black / African American	Hispanic	Multiracial
Health & Motor	100%	75%	100%	100%
Social - Emotional	100%	75%	100%	100%
Cognitive	100%	75%	100%	0%
Language & Literacy	100%	75%	100%	100%
Total Students Tested	2	4	1	1

Percentage based on "On Target" for Race

Community Services of Northeast Texas, Inc. Early Head Start CIRCLE Assessment 2023-2024 Wave 2

This data reflects demographic information on the students who participated in this assessment session.

Total Students Participating:	7 – Toddlers
	18-24 Months

### Gender

Male: 71%	Female:	29%
-----------	---------	-----

#### Race

White:	Black/African American:		Hispanic:	
29%	57	%	14	%
	tiracial: 0%	•	ecified: %	
	0,0	•	,,,,,,,,,,,,,,,,,,,,,,,,,,,,,,,,,,,,,,,	

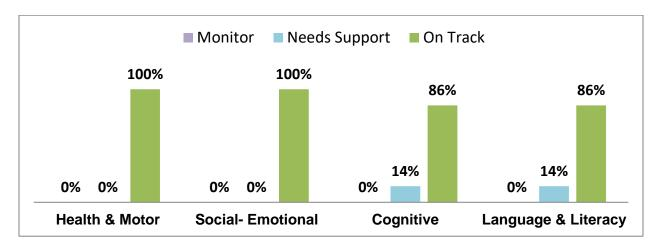
### Language

English:	Spanish	Unknown:
86%	14%	0%


Yes:	0%	No:	100%	



# CSNT Early Head Start – CIRCLE Assessment 2023-2024 Wave 2 - Toddlers



### No Disability Data for Toddlers



Race	White	Black / African American	Hispanic	Multiracial
Health & Motor	100%	100%	100%	0%
Social - Emotional	100%	100%	100%	0%
Cognitive	100%	75%	100%	0%
Language & Literacy	50%	100%	100%	0%
Total Students Tested	2	4	1	0

Percentage based on "On Target" for Race

Community Services of Northeast Texas, Inc. Early Head Start CIRCLE Assessment 2023-2024 Wave 2

This data reflects demographic information on the students who participated in this assessment session.

Total Students Participating:	1 – Infants
	12-18 Months

### Gender

Male: 0%	Female:	100%
----------	---------	------

### Race

Whi 100		Black/Africa 09		Hispa 09	
	Mu	ltiracial: 0%	•	ecified: %	

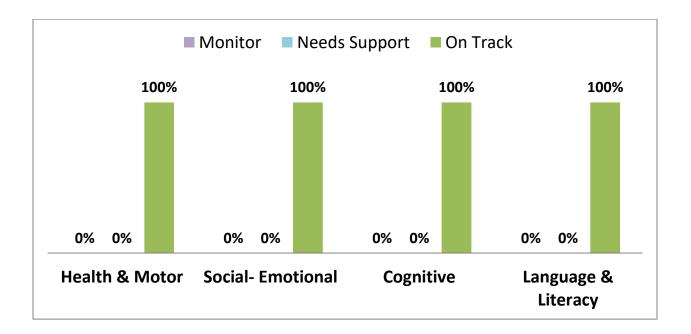
### Language

English:	Spanish	Unknown:
100%	0%	0%

Yes:	0%	No:	100%	



# CSNT Early Head Start – CIRCLE Assessment 2023-2024 Wave 2 - Infants



### No Dual Language Learners for Infants

### No Disability for Infants

Race	White	Black / African American	Hispanic	Multiracial
Health & Motor	100%	0%	0%	0%
Social - Emotional	100%	0%	0%	0%
Cognitive	100%	0%	0%	0%
Language & Literacy	100%	0%	0%	0%
Total Students Tested	1	0	0	0

Percentage based on "On Target" for Race